(MINING, EXPLORATION, PROSPECTING & RETENTION TENEMENT TYPES)

Applications Overview – Feb 2019 vs Feb 2020:

			At 28 Fe	eb 2019					
Application Type		Licences	Licence Variations	Work Plans (Minerals)	Total	Licences	Licence Variations	Work Plans (Minerals)	Total
Tota	applications in the regulatory system	135	117	83	335	181	124	83	388
т	otal applications with Applicant	76	70	79	225	95	65	78	238
	otal applications with Earth Resources egulation	59	47	4	110	86	59	5	150
	# of applications with Earth Resources Regulation that are over statutory time frame	13	N/A*	0	13	18	N/A*	0	18

* Variations do not have statutory time frames

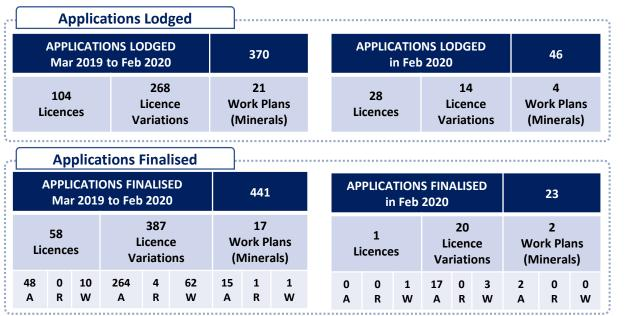


• The table shows the snapshot of the number of Licence Applications, Licence Variations and Work Plans (minerals) in the regulatory system as at 28 Feb 2019 and compares it with 29 Feb 2020.

- Work Plans include New Work Plans and Work Plan Variations
- Licence Variations includes but not limited to: Amalgamation, Cancellation, Change of Company Name, Consolidation, Full Surrender, Licence Area Change, Licence Conditions Change, Partial Cancellation / Surrender, Registration of Dealing, Renewal, Suspension and Extension and Transfers.

(MINING, EXPLORATION, PROSPECTING & RETENTION TENEMENT TYPES)

Applications Lodged and Applications Finalised



Applications lodged:

Shows the volume of Licence Applications, Licence Variations, Work Plans (Minerals) and Work Plan Variations (minerals) lodged over a 12 month period since Mar 2019 and the number lodged in Feb 2020.

Applications Finalised:

Shows the volume of Licence Applications, Licence Variations and Work Plans (Minerals) and Work Plans Variations (minerals) finalised over a 12 month period since Mar 2019 and those that were finalised in Feb 2020. Finalised Work Plans are those that were Approved (A), Refused(R) or Withdrawn (W).

Primary Mineral:

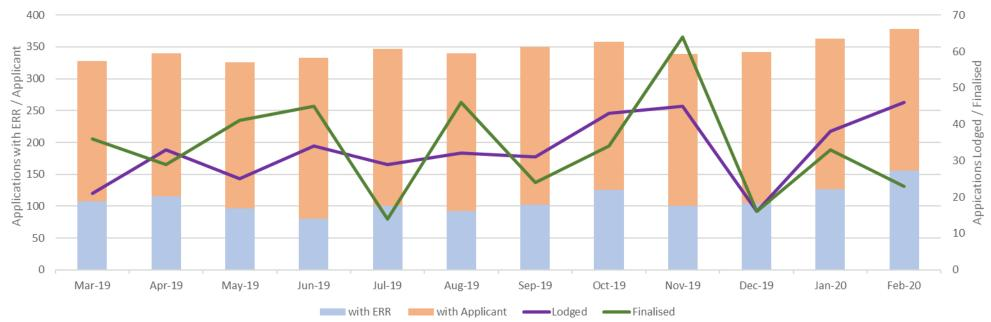
This table shows the primary commodity for each Licence and Work Plan finalised in the year.

Legend A – Approved R - Refused W - Withdrawn

Primary Mineral – Approvals Mar 2019 to Feb 2020												
Mineral	Gold	Antimony	Base Metals (copper/ lead/ zinc)	Mineral Sands	Rare Earth	Gypsum	Kaolin	Copper	Zircon	Ilmenite	Coal	Total
Licences Approved	28	5	4	4	3	1	1	1	1	0	0	48
Work Plans Approved	8	0	0	0	0	3	0	1	0	1	2	15

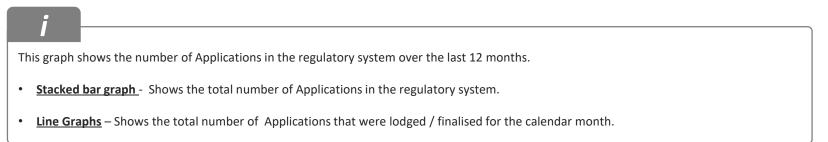
....

(MINING, EXPLORATION, PROSPECTING & RETENTION TENEMENT TYPES)



Applications* in the regulatory system, Lodged and Finalised

* Licence Applications, Licence Variations, New Work Plans(minerals) & Work Plan (minerals) Variations



(MINING, EXPLORATION, PROSPECTING & RETENTION TENEMENT TYPES)

Median Days for Minerals Work Plan stages completed in Mar 2019 to Feb 2020

Work Plan stages in the below tables were from Work Plans where one or more stages were completed in the year

Statutory Endorsement Required

Total Work Plans that had one or more stages assessed in the 12 months: 14

Stage Start to Stage EndNew Plan to LodgedLodged to Assessed AssessedAssessed to ResubmissionResubmission to Agency Referral to Returned to ERRReturned to ERR to EndorsementEndorsed to Seek Plan PermitPlan permit to FinalisedMedian Days#56283228302848226No. Work Plans*88765576	Assigned To	Applicant	Earth Resources Regulation	Applicant	Earth Resources Regulation	Other Agency	Earth Resources Regulation	Applicant	Earth Resources Regulation
	to	to	to	to	to	to	to	to	to
No. Work Plans* 8 8 7 6 5 5 7 6	Median Days#	56	28	32	28	30	28	482	26
	No. Work Plans*	8	8	7	6	5	5	7	6

Definitions:

Median Days #: Arranging the stage duration in order and then selecting the one in the middle duration. Median is used to minimise the impact of outliers.

No. Work Plans*: The number of work plans that had that stage assessed in the year. A single Work Plan in Mar can have had a stage assessed multiple times.

Statutory Endorsement Not Required

Total Work Plans that had one or more stages assessed in the 12 months: 19

Stage Start to Stage EndNew Plan to LodgedLodged to AssessedAssessed to ResubmissionResubmission to FinalisedMedian Days # No. Work Plans*45281628106119	Assigned To	Applicant	Earth Resources Regulation	Applicant	Earth Resources Regulation
	to	to	to	to	to
No. Work Plans* 10 6 11 9	Median Days #	45	28	16	28
	No. Work Plans*	10	6	11	9

i

• A work plan goes through various stages from New to Approved. The tables identify the stages, the median days for each stage to be completed and the number of work plans that had the stage assessed from Mar 2019 to Feb 2020