(MINING, EXPLORATION, PROSPECTING & RETENTION TENEMENT TYPES)

Applications Overview – March 2018 vs March 2019:

			At 31 Ma	rch 2018		At 31 March 2019			
	Application Type	Licences	Variations	Work Plans (Minerals)	Total	Licences	Variations	Work Plans (Minerals)	Total
Tota	Il applications in the regulatory system	113	109	93	315	130	115	83	328
	Total applications with Applicant	70	69	79	218	77	64	80	221
	Total applications with Earth Resources Regulation	43	40	14	97	53	51	3	107
	# of applications with Earth Resources Regulation that are over statutory time frame	5	N/A*	6	11	15	N/A*	0	15

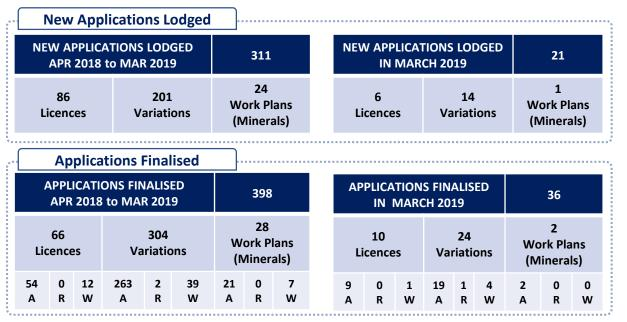
* Variations do not have statutory time frames

i

• The table shows the snapshot of the number of Licence Applications, Licence Variations and Work Plans (minerals) in the regulatory system as at 31 March 2018 and compares it with 31 March 2019.

(MINING, EXPLORATION, PROSPECTING & RETENTION TENEMENT TYPES)

New Applications Lodged and Applications Finalised



New Applications lodged:

Shows the volume of Licence Applications, Licence Variations and Work Plans (minerals) lodged over a 12 month period since April 2018 and the number lodged in March 2019.

Applications Finalised:

Shows the volume of Licence Applications, Licence Variations and Work Plans (minerals) finalised over a 12 month period since April 2018 and those that were finalised in March 2019. Finalised Work Plans are those that were Approved (A), Refused(R) or Withdrawn (W).

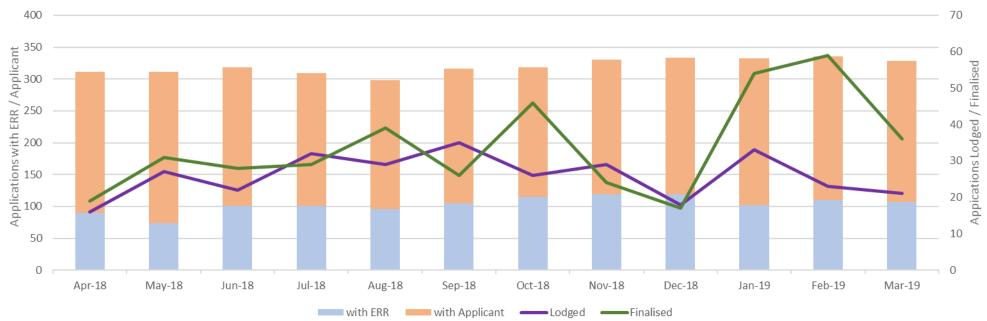
Primary Mineral:

This table shows the primary commodity for each Licence and Work Plan finalised in the year.

Legend A – Approved R - Refused W - Withdrawn

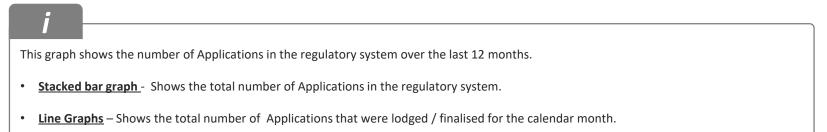
• Pri	Primary Mineral – Approvals April 2018 to March 2019													
Mineral	Gold	Base Metals (copper/ lead/ zinc)	Gypsum	Antimony	Mineral Sands	Andalusite	Cobalt	Phosphate	Copper	Zircon	Ilmenite	Coal	Total	
Licences Approved	32	5	5	4	4	1	1	1	1	0	0	0	54	
Work Plans Approved	12	0	0	2	0	0	0	0	3	2	1	1	21	

(MINING, EXPLORATION, PROSPECTING & RETENTION TENEMENT TYPES)



Applications* in the regulatory system, Lodged and Finalised

* Licence Applications, Variations & Work Plans(minerals)



(MINING, EXPLORATION, PROSPECTING & RETENTION TENEMENT TYPES)

Median Days for Minerals Work Plan stages completed in April 2018 to March 2019

Work Plan stages in the below tables were from Work Plans where one or more stages were completed in the year

Statutory Endorsement Required

Total Work Plans that had one or more stages assessed in the 12 months: 6

Assign	ed To	Applicant	Earth Resources Regulation	Applicant	Earth Resources Regulation	Other Agency	Earth Resources Regulation	Applicant	Earth Resources Regulation
Stage Stage Stop		New Plan to Lodged	Lodged to Assessed	Assessed to Resubmission	Resubmission to Agency Referral	Agency Referral to Returned to ERR	Returned to ERR to Endorsement	Endorsed to Seek Plan Permit	Plan permit to Finalised
Median	Days#	56	28	29	15	27	27	0	0
No. Work	Plans*	4	4	4	4	4	4	0	0

Definitions:

Median Days #: Arranging the stage duration in order and then selecting the one in the middle duration. Median is used to minimise the impact of outliers.

No. Work Plans*: The number of work plans that had that stage assessed in the year. A single Work Plan may have had a stage assessed multiple times.

Statutory Endorsement Not Required

Total Work Plans that had one or more stages assessed in the 12 months: 38

Assigned To	Applicant	Earth Resources Regulation	Applicant	Earth Resources Regulation
Stage Start to Stage End	New Plan to Lodged	Lodged to Assessed	Assessed to Resubmission	Resubmission to Finalised
Median Days #	117	22	45	28
No. Work Plans*	17	18	23	21

i

• A work plan goes through various stages from New to Finalised. The tables identify the stages, the median days for each stage to be completed and the number of work plans that had the stage assessed from March 2018 to March 2019