(MINING, EXPLORATION, PROSPECTING & RETENTION TENEMENT TYPES)

Applications Overview – Nov 2018 vs Nov 2019:

			At 30 N	ov 2018		At 30 Nov 2019			
	Application Type		Licence Variations	Work Plans (Minerals)	Total	Licences	Licence Variations	Work Plans (Minerals)	Total
Tota	Total applications in the regulatory system		125	84	330	149	109	81	339
т	otal applications with Applicant	69	61	81	211	93	69	77	239
	otal applications with Earth Resources egulation	52	64	3	119	56	40	4	100
	# of applications with Earth Resources Regulation that are over statutory time frame	11	N/A*	0	11	17	N/A*	0	17

* Variations do not have statutory time frames

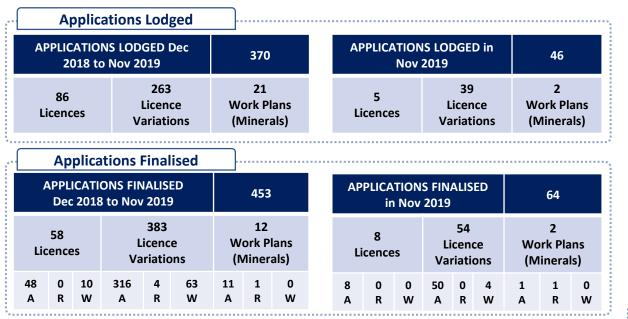


• The table shows the snapshot of the number of Licence Applications, Licence Variations and Work Plans (minerals) in the regulatory system as at 30 Nov 2018 and compares it with 30 Nov 2019.

- Work Plans include New Work Plans and Work Plan Variations
- Licence Variations includes but not limited to: Amalgamation, Cancellation, Change of Company Name, Consolidation, Full Surrender, Licence Area Change, Licence Conditions Change, Partial Cancellation / Surrender, Registration of Dealing, Renewal, Suspension and Extension and Transfers.

(MINING, EXPLORATION, PROSPECTING & RETENTION TENEMENT TYPES)

Applications Lodged and Applications Finalised



Applications lodged:

Shows the volume of Licence Applications, Licence Variations, Work Plans (Minerals) and Work Plan Variations (minerals) lodged over a 12 month period since Dec 2018 and the number lodged in Nov 2019.

Applications Finalised:

Shows the volume of Licence Applications, Licence Variations and Work Plans (Minerals) and Work Plans Variations (minerals) finalised over a 12 month period since Dec 2018 and those that were finalised in Nov 2019. Finalised Work Plans are those that were Approved (A), Refused(R) or Withdrawn (W).

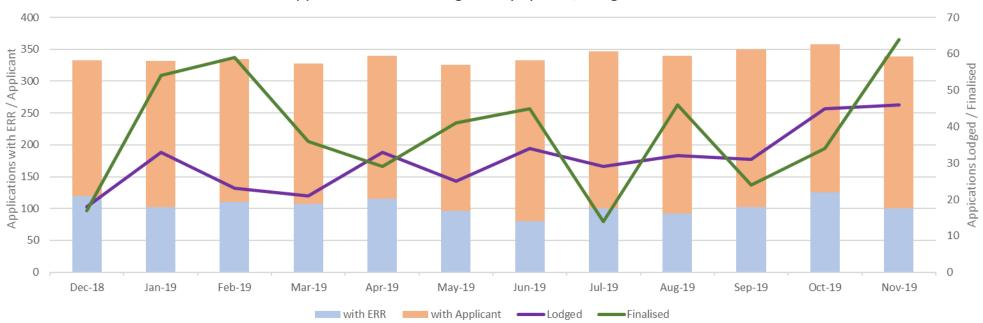
Primary Mineral:

This table shows the primary commodity for each Licence and Work Plan finalised in the year.

Legend A – Approved R - Refused W - Withdrawn

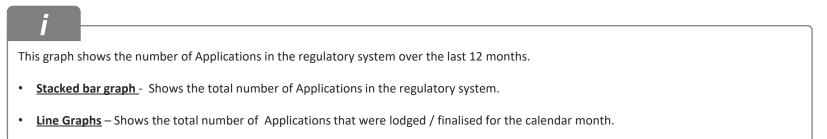
Primary Mineral – Approvals Dec 2018 to Nov 2019												
Mineral	Gold	Antimony	Mineral Sands	Base Metals (copper/lead/ zinc)	Rare Earth	Gypsum	Kaolin	Copper	Zircon	Ilmenite	Coal	Total
Licences Approved	29	5	2	5	3	1	1	1	1	0	0	48
Work Plans Approved	6	0	0	0	0	0	0	2	0	1	2	11

(MINING, EXPLORATION, PROSPECTING & RETENTION TENEMENT TYPES)



Applications* in the regulatory system, Lodged and Finalised

* Licence Applications, Licence Variations, New Work Plans(minerals) & Work Plan (minerals) Variations



(MINING, EXPLORATION, PROSPECTING & RETENTION TENEMENT TYPES)

Median Days for Minerals Work Plan stages completed in Dec 2018 to Nov 2019

Work Plan stages in the below tables were from Work Plans where one or more stages were completed in the year

Statutory Endorsement Required

Total Work Plans that had one or more stages assessed in the 12 months: 11

Assigned To	Applicant	Earth Resources Regulation	Applicant	Earth Resources Regulation	Other Agency	Earth Resources Regulation	Applicant	Earth Resources Regulation
Stage Start to Stage End	New Plan to Lodged	Lodged to Assessed	Assessed to Resubmission	Resubmission to Agency Referral	Agency Referral to Returned to ERR	Returned to ERR to Endorsement	Endorsed to Seek Plan Permit	Plan permit to Finalised
Median Days#	89	28	7	28	30	27	705	15
No. Work Plans*	6	6	4	4	6	6	4	3

Definitions:

Median Days #: Arranging the stage duration in order and then selecting the one in the middle duration. Median is used to minimise the impact of outliers.

No. Work Plans*: The number of work plans that had that stage assessed in the year. A single Work Plan in Dec can have had a stage assessed multiple times.

Statutory Endorsement Not Required

Total Work Plans that had one or more stages assessed in the 12 months: 17

Assigned To	Applicant	Earth Resources Regulation	Applicant	Earth Resources Regulation		
Stage Start to Stage End	New Plan to Lodged	Lodged to Assessed	Assessed to Resubmission	Resubmission to Finalised		
Median Days #	109	28	39	28		
No. Work Plans*	10	8	12	9		

i

• A work plan goes through various stages from New to Finalised. The tables identify the stages, the median days for each stage to be completed and the number of work plans that had the stage assessed from Nov 2018 to Nov 2019